

Brasilia Planter Aegean S/4



Shown in Aegean

Aegean Collection

Campania's glazed and terra cotta planters are hand made from natural clay using traditional artisanal techniques and high-fired at temperatures between 990-1000 degrees centigrade to ensure frost resistance and durability. Glazed planters are coated with natural glazing elements that are baked onto the surface to enhance the products resistance to weathering.

The special glazing process used in <u>Campania's Aegean Collection</u> captures the characteristic beauty of ancient archaeological vessels.

Please note that actual colors may vary slightly from those depicted here.

Material	Item Description	Item #	Available Colors	Outside Dimensions	Base Dimensions	Planting Dimensions	Approx. Weight
Glazed	Brasilia Planter S/4	6813-11804	(118) Aegean				194 lbs/set
Glazed	Brasilia Planter - Extra Large	6813-11800	(118) Aegean	30.75" Diam. x 13.75"H	14.5" Diam.	26.5" Diam. x 13.5"H	93 lbs
Glazed	Brasilia Planter - Large	6813-11801	(118) Aegean	23.5" Diam. x 11"H	11.75" Diam.	19.75" Diam. x 10.75"H	56 lbs
Glazed	Brasilia Planter - Medium	6813-11802	(118) Aegean	17.75" Diam. x 8"H	6.75" Diam.	14.75" Diam. x 7.75"H	26 lbs
Glazed	Brasilia Planter - Small	6813-11803	(118) Aegean	13.5" Diam. x 6.25"H	6.5" Diam.	10.75" Diam. x 5.5"H	15 lbs

Note: Each planter is equipped with drainage holes.

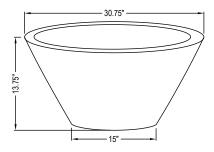
COLORS

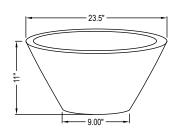
Campania offers a wide variety of colors and textures across its full line of Glazed and Terra Cotta products.

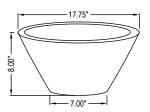
Please view our catalog or website to view all available color and texture options.

Brasilia Planter Aegean S/4

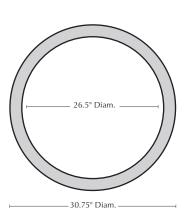
Isometric View

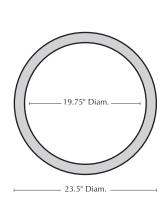




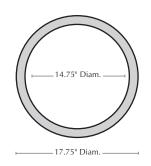








Top View





Materials: Natural clay and natural glazing elements

Care & Maintenance/Outdoor Planting Instructions: There is no such thing as a 100% frost-proof planter. The freeze-thaw cycles that occur in winter will cause any water in the container to freeze and expand which may cause the container to crack. It is best to store the item in a dry place out of the elements. Our Glazed and Terra Cotta planters are equipped with pre-installed drainage holes to allow for drainage. The drain holes must be kept clear to maintain the longevity of your planter, especially in climates that undergo freeze thaw cycles in the winter. If you are unable to bring a planter out of the elements: We recommend covering the drain holes with a mesh screen or equivalent to keep debris from clogging the openings; Filling the bottom of the planter with non-porous drainage material; Filling the remainder of the planter with a well-draining soil mix that will not retain water; and lastly, covering the soil with decorative mulch or pine bark to the top rim of the planter to discourage water from pooling on the surface. For indoor use, Campania can source saucers for special orders and plugs are available upon request.

Cleaning Instructions: Campania Glazed and Terra Cotta planters can be cleaned with either mild soapy water or Windex® with Ammonia-D. Spray down the surface of the planter where it is dirty and use a lint-free cloth or sponge to wipe the surface. Note that it may take several cycles of wiping and drying before the planter is completely clean. Do not pressure wash, use alcohol based cleaners, apply corrosive cleaners or clean with anything abrasive.